

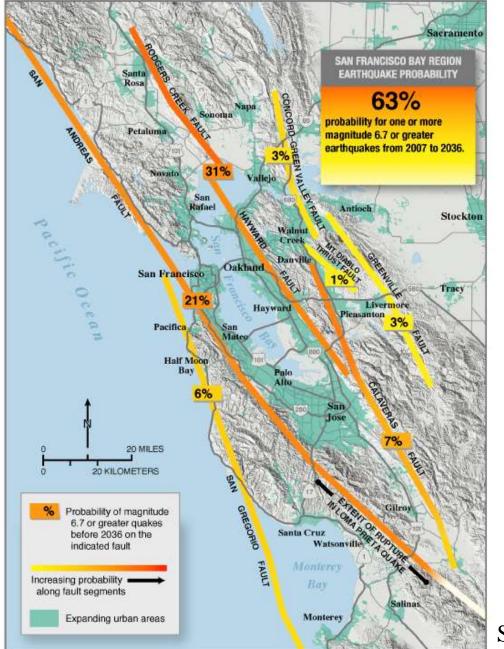
## **PEIA Fire Safety Class Outline**

In this class, you will learn:

- How to make a family disaster plan
- How to minimize potential hazards in & around your home
- About emergency supplies
- What to do during and after a disaster

## Types of Disaster We Face

- Natural events like earthquakes, fires, and severe weather events
- Human actions like terrorism or hazardous materials spills
- Infectious disease outbreaks like flu
- A combination of any of these



Earthquake Awareness

In the next 30 years there is a nearly 2 in 3 chance of a magnitude 6.7 or greater quake in the greater Bay Area.

The hazard is greatest in the East Bay due to the larger number of faults there.

Source: USGS



#### The Last Five Hayward Fault Earthquakes Have Been 140 Years Apart on Average







The most recent Hayward Fault Earthquake was more than 140 years ago. Are YOU ready?



## PART ONE: Make a Family Disaster Plan

# Your Family Disaster Plan includes:

Ways to communicate

How and when to turn off utilities

An escape plan and reunification sites

Provisions for people with functional needs





## How To Stay In Contact

#### **Choose 2 meeting places**

✓ One close to home in case of fire.

 One outside your neighborhood in case it is unsafe to return to your home.



## Communication

9-1-1 on your cell phone goes to the CHP

#### Use these numbers from your cell phone:

<u>Emergency</u> Oakland Fire Dispatch (510) 444 - 1616 Emergency Oakland Police Dispatch (510) 777 - 3211

9-1-1

<u>Non-Emergency</u> Oakland Fire Dispatch Oakla (510) 444 - 3322 (5

Oakland Police Dispatch (510) 777 - 3333



Communication

#### Have an Out-of-Area Contact

- Someone at least 200 miles away
- Make short calls to give status & leave messages

#### **Telephones and Cell Phones May Not Work!**

- Cordless phones do not work in a power outage
- Try a text message instead of a cell phone call
- ICE = In Case Of Emergency



### **BE INFORMED – STAY INFORMED** *If we can't reach you, we can't alert you!*



- **SUBSCRIBE** to receive emergency alerts, notifications and updates via e-mail, text and phone where you live, work and play.
- MONITOR local radio and news channels for official information, instructions and updates.
- ENCOURAGE friends, family, neighbors and coworkers to subscribe.



#### Subscribe to Oakland's Emergency Notification Systems



www.acalert.org







#### **Oakland ALERTING AND WARNING SIREN SYSTEM**

#### Tested at noon on the first Wednesday of each month

There are three notifications sounds that be utilized to inform you of the nature of the emergency

Steady Tone: Shelter in Place. Consult media sources to confirm event details

**Slow Wail:** A Tsunami is possible or eminent. Consult media sources to confirm event details

Fast Wail: Fire conditions exist. Consult media sources to confirm event details





#### In a disaster tune your radio to KCBS 740 AM

(primary station for the greater Bay Area)

Alternates: KGO 810 AM or KNBR 680 AM



#### • Dial 2-1-1

For disaster relief information such as shelter locations.



**Utilities: Natural Gas** 

## SHUT OFF THE GAS IF YOU





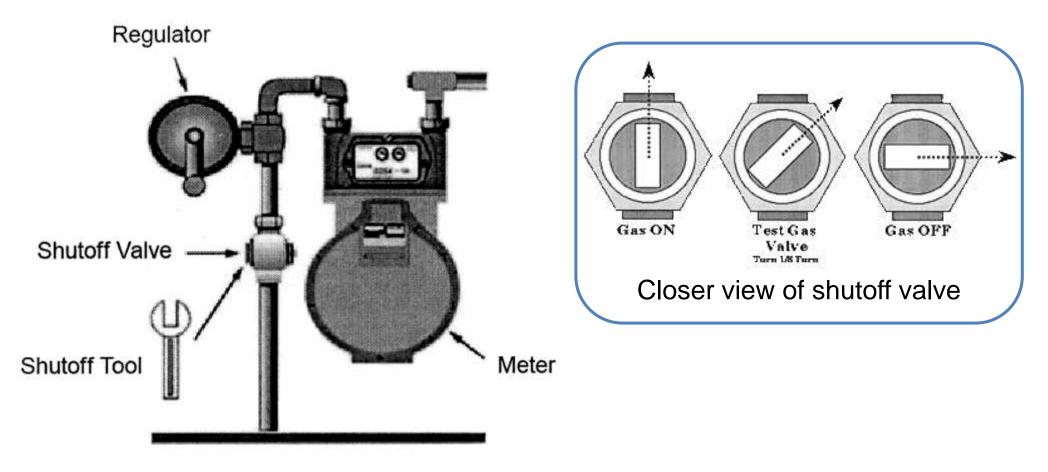
Or if the building has collapsed (But only if it is SAFE to do so)

Once you turn off the gas, DO NOT turn it back on! Call PG&E or a licensed plumber.



## **Utilities: Natural Gas**

#### Where is your gas meter?





## **Utilities: Electricity**

Turn off the electricity when

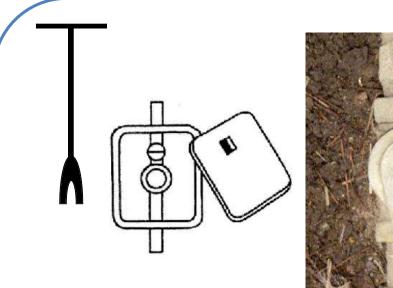
- your home is threatened by fire or flood
- arcing or burning occurs
- you smell burned insulation
- plugs or switches are hot or blackened

Label all circuits and learn how to turn them off You can safely turn the electricity back on Treat all downed lines as lethal hazards

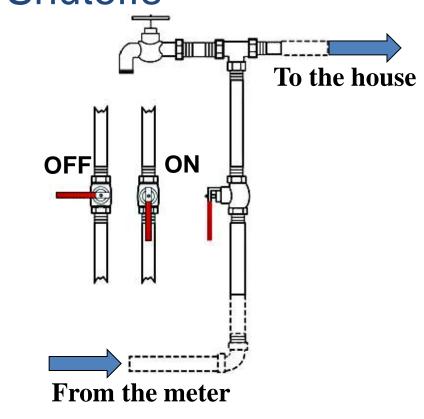


**Utilities: Water** 

#### **Residential Water Shutoffs**



Water meter shutoff at the street and shutoff tool



Shutoff in front of the house



## **Utilities: Sewage**



After an earthquake, sewer lines may be damaged. If in doubt, DO NOT flush!



## **Alternate Toilet Facilities**

#### How to use a dry toilet bowl or 5 gallon bucket with a lid

- Line dry toilet bowl or bucket with 2 heavy duty trash bags
- Use only for solid human waste
- Use kitty litter or shredded newspaper for absorbancy
- Keep closed when not in use
- Place full bags in a trash can labeled "human waste" and store well away from human activity
- Urinate in a separate bucket and dispose away from human activity where it will not affect waterways
- Practice good hygiene



## **Smoke Detectors**



## Smoke detectors save lives!

Don't forget carbon monoxide detectors!

Change the batteries twice a year.

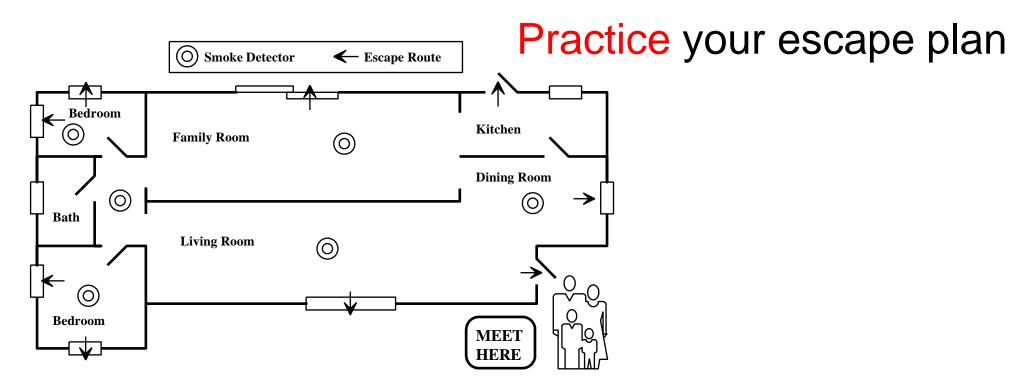




## Develop a Home Escape Plan

Escape routes from every room

Meeting place outside the home





## **People with Functional Needs**

#### Supplementary Emergency Supplies Service Animals





To help recover after a disaster:

Make copies or digital records of your important documents Take photos or video of your home and its contents Store the copies in two different locations



Multi-Unit Buildings

#### Plan escape routes

Locate utilities

OK to secure furniture to wall? Store supplies to the extent possible

## PART TWO: Minimize Potential Hazards In and Around Your Home

#### Make your home a safer place

#### Look for potential hazards in every room





Minimize Hazards Around Your Home

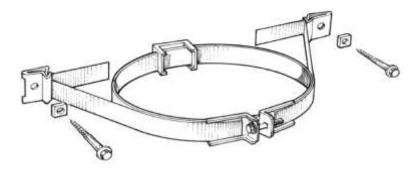
Int

BI

AN EARTHQUAKE

## Secure Your Water Heater

1. Strap the water heater to wall studs



Use the right materials

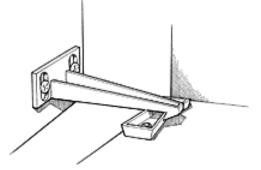
2. Install flexible gas and water lines (include all appliances as well)

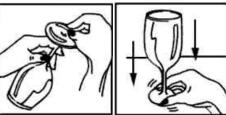




Minimize Hazards Around Your Home

#### **Cabinet latches**





Museum wax for breakable objects



Picture and mirror hangers



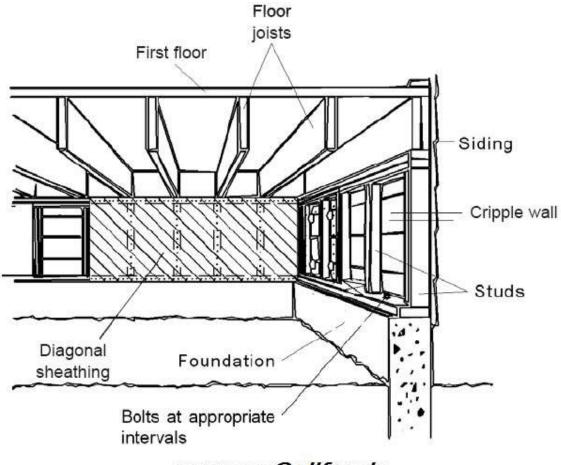




Store household chemicals safely



## Seismic Safety and Retrofitting



source: California Seismic Safety Commission

Questions about your home's seismic safety? Consult a licensed engineer or contractor with experience in seismic work.

## PART THREE: Emergency Supplies

- Plan to be on your own for 7-10 days
- It will take at least 3 days for outside assistance to begin
- Keep basic supplies on hand





## **Emergency Supplies: Water**

# Water is the most important life-saving item you can store.

How Much?

- Two gallons per person per day for 7 -10 days
- Include extra water for your pets
- Store in food grade containers
- Rotate every 6 months

If water is contaminated, cloudy, or over 6 months old, purify by boiling or with plain chlorine bleach.



## **Emergency Supplies: Food**

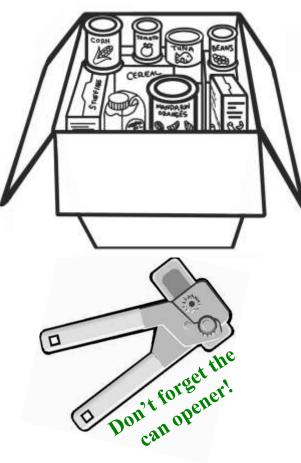
#### Store a 7 – 10 day supply of non-perishable food

#### **Select foods that:**

- Need little or no cooking
- Are compact and light weight
- Do not need to have water added
- Are low in sodium
- You like to eat
- Have a long shelf-life

#### Rotate your food every 6 – 12 months


Use food in the refrigerator and freezer first





## First Aid Supplies

- You can make your own first aid kit
- A home-made kit will have supplies suited to your family
- Assemble a complete first aid kit for your home and smaller ones for your car and Go Bag
- 14 day supply of prescription medications (One idea: use weekly dosage boxes and rotate them regularly)
- Check expiration dates





## **Tools and Personal Supplies**

#### Some basics for every home:

Flashlight & extra batteries

Portable radio (battery, crank or solar)

Tools to shut off gas and water, if necessary

Whistle

Special items for adults, babies, or pets





#### A few items for an evacuation "Go Bag"

Map



- Comfortable sturdy shoes
- Copies of vital documents, ID cards, emergency contact list
- Enough supplies to get you to a shelter
- Cash in small denominations



• An extra set of car keys and house keys

Keep supplies at home, in your car, at work

PART FOUR: What To Do During and After A Disaster

In this section you will learn how to recognize and respond to several types of disaster

- Evacuation vs. Shelter in Place
- Earthquakes
- Fires
- Hazardous Materials Incidents





#### **Your Evacuation Plan:**

- Plan more than one place to go.
- Map two routes by car and two routes on foot.
- What will you take? Where is it located?
- Plan for pets & service animals.
- Keep your gas tank at least half full.



**Shelter in Place** 

### Shelter, Shut, Listen

- Shelter Get everyone inside the building
- Shut Close exterior doors and windows Turn off heaters, air conditioners and ventilation systems
- Listen for instructions on the radio



## During an Earthquake

- Stay calm
- Drop, Cover and Hold On!
- Stay away from windows.
- Protect yourself from falling objects.



- If you are inside a building, stay inside until the shaking stops.
- If you are driving, pull over and stop safely.



After an Earthquake

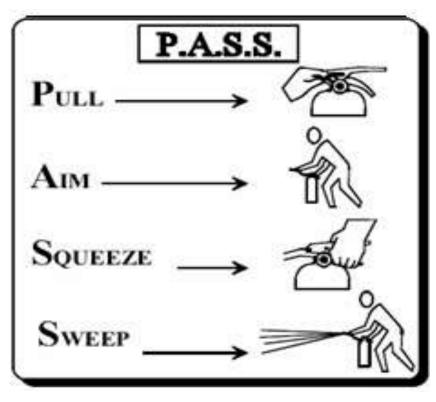
## Stay Calm and Follow Your Plan!

- Expect aftershocks
- Check yourself from head to toe
- Give first aid
- Extinguish small fires
- Inspect your home for damage
- Tune your radio to KCBS 740 AM
- Help your neighbors



## Using a Fire Extinguisher

### Get everyone out of the building. Call 911! THEN consider using your fire extinguisher.



Pull the pin

Aim at the base of the fire

Squeeze the handle

Sweep the fire



Fire in Your Home

### Get everyone out! Call 911!

Test doors for heat with the back of your hand.

Smoke in the hallway? Use an alternative escape route.

Follow your plan! Go to your meeting place.





## Fire Near Your Home

### **Prepare to Evacuate**

- Listen to radio/TV emergency alerts and first responders
- Map safe escape routes
- Assemble irreplaceable possessions
- Confine pets for quick departure
- Do not delay leave when instructed to do so



## Hazardous Materials Incident

## Keep 'SIN' in mind Safety: Leave the area Isolation: Keep others away Notify: Call 911



If You Hear the Oakland Sirens: Shelter in Place Listen for instructions on the radio




## Infectious Disease Outbreak

### Protect yourself and reduce the spread of infectious disease



### **Clean Your Hands**



Wash hands with soap and warm water

> or clean with alcohol-based hand cleaner.





## **Terrorist Events**



If you observe any indications of a terrorist incident you should:

- Not touch it
- Move away from object or area
- Report it to authorities immediately





### If a Tsunami Threatens Our Neighborhood

### Alert the media







### Never go to the coast to watch a tsunami

If there is a tsunami warning

- Listen for instructions on the radio
- If you are near the coast, head for high ground



## Want More Info?

### Where to find supplemental disaster information

For those who want to dig further, here's where to find supplemental disaster preparation and safety information:

#### Living in earthquake country

https://pubs.usgs.gov/gip/2005/15/ gip-15.pdf

#### Survival kits

www.sf72.org/supplies www.ready.gov/build-a-kit http://bit.ly/2lYtJxJ

#### **Preparing your home**

abag.ca.gov/tools-resources/datatools/resilience-open-data-portal www.earthquakebracebolt.com/ homeownerregistration

#### Family resources

"Trinka and Sam: The Day the Earth Shook," a children's book: piploproductions.com/stories/ trinka-and-sam-earthquake Sesame Street Emergency Preparedness Toolkit: www.sesamestreet.org/toolkits/ ready Family Emergency Preparedness Checklist: uclahealth.org/patient-resources/ patient-education/emergency -preparedness

#### Pet safety

www.aspca.org/pet-care/general -pet-care/disaster-preparedness

### During and after a quake or other disaster

www.earthquakecountry.org/ dropcoverholdon www.ready.gov/earthquakes www.redcross.org/get-help/how-toprepare-for-emergencies/types-ofemergencies/earthquake#Before https://www.conservation.ca.gov/ cgs/earthquakes

#### Regrouping

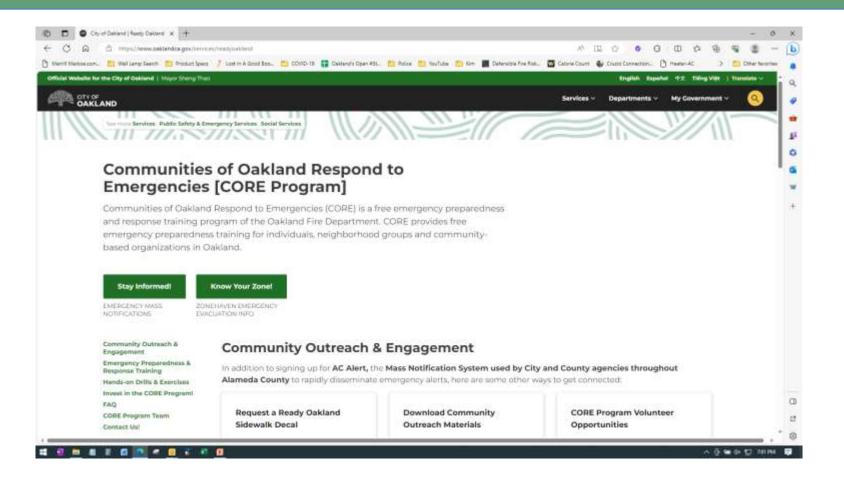
Search for a family member via the Red Cross: redcross.org/safeandwell Family finder phone apps: www.life360.com/family-locator http://mamabearapp.com

#### Other useful technology www.tesla.com/powerwall www.tesla.com/solarpanels http://powerequipment.honda.com/ generators/wattage-calculator http://powerequipment.honda.com/ generators/wattage-calculator www.bluecosmo.com

#### Copyright © 2023 San Francisco Chronicle

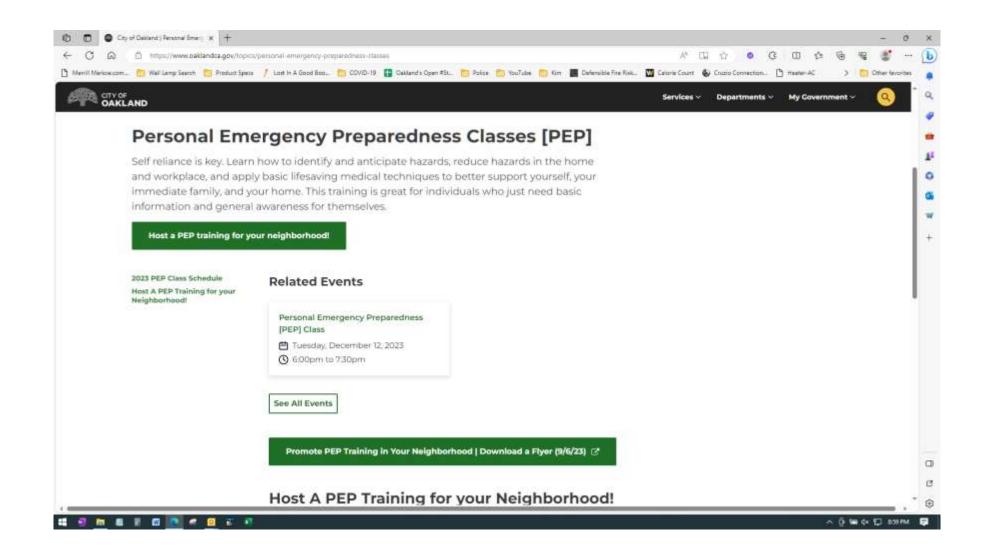
### https://s3.documentcloud.org/documents/24027035/quakeguide2023.pdf

## What's Next?



### www.oaklandca.gov/services/readyoakland

## What's Next?



# What's Next?



#### Community Emergency Response Team Training [CERT]

Help us #ReadyOakland. Through training, individuals can manage utilities and put out small fires; treat the three killers by opening airways, controlling bleeding, and treating for shock; provide basic medical aid; search for and rescue victims safely; and organize themselves and spontaneous volunteers to be effective until professional first responders can arrive. This training is great for organized teams of people, community groups, or neighbors who want be called upon to support their immediate neighborhood, and the broader Oakland community in an official volunteer capacity.

# You Can Do It!

### Make a Plan.

### Build a Kit.

Get Involved.



www.oaklandcore.com ~ 510-238-6351 ~ core@oaklandnet.com